





Welcome and Getting Started Session


27 January 2021



What's Coming Up

- · Mastermind Agreements
- A bit about your fellow Masterminders
- · How to make the most of the Mastermind
- Getting Results Project Planning
- Marketing Mountain and Avatar
- Mastermind Overview
- Next Steps and Logistics
- Question
- · "What I feel like saying"
- ·Wrap Up







Mastermind Agreements

- I will support each member's success by acknowledging good results and effort.
- I am willing to be held accountable, through supportive encouragement, by other members of the group.
- I will ask for support when I need it. I will offer support when I can give it.





Mastermind Agreements

- I am responsible for my own learning, discovery and the results I produce.
- I will honour and keep my agreements to myself and others. I will communicate any broken agreements with the relevant person.
- I agree to offer constructive feedback and to speak from personal experience.





Mastermind Agreements

- I will respect the confidentiality of other member's information. Items discussed relating to any person's business and personal life will be held confidential. I understand the violation of this agreement could lead to dismissal from the group.
- I will seek to avoid conflicts of interest and will address any potential conflicts of interest by speaking up about them at the time.





Mastermind Agreements

- I am committed to breaking through in my Marketing this year to create the business and life I love.
- I am committed to having fun and enjoying this experience.
- I acknowledge myself for making the space to work ON my business rather than IN it.





About Your Fellow Masterminders

- · Current Group
- · Excited To Meet You
- Our Promise
- · You're Going to Love it



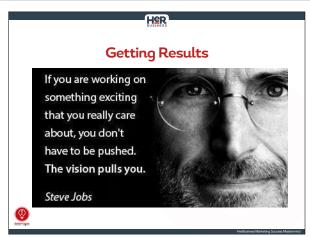


Get the Most Out of the Mastermind

- Get and stay in touch
- Celebrate wins
- · Be authentic
- · It's okay to not know
- Take action
- Study




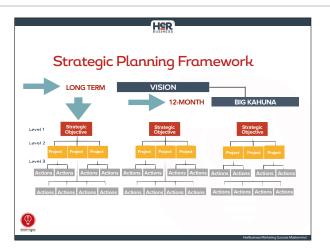


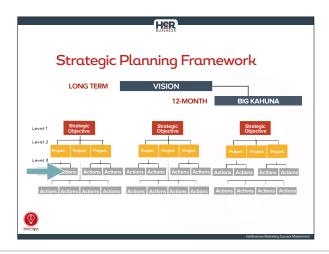


































цер

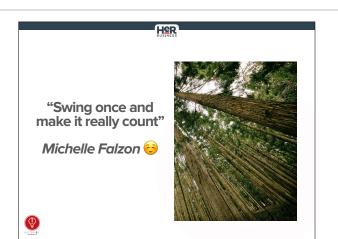
Your marketing system is the process by which you attract, convert & keep your ideal clients

















































Avatar

- Important foundation for all the work we do in the Mastermind
- An Avatar is a representation of your IDEAL client distilled into one persona





Defining Your Ideal Client

- Loves what you do
- Profitable
- · Less refunds/customer service hassle
- Easier to acquire
- · Repeat purchases (loyalty)
- Refers people (advocacy)





Defining Your Ideal Client

Best done by creating your Ideal Client Avatar (sometimes called Buyer Persona)





How To Create Your Client Avatar

- Drop your assumptions at the door
- Stephen Covey Habit #5 "Seek first to understand, then to be understood"
- Ongoing process like a marriage





Creating Your Client Avatar

Start Here



Name:	It is important you name your Avatar – either use the name of an existing client (first names work well to keep anonymity) or choose a name that would match someone of that profile.
Photo:	Add a photo here — can be an existing client who fits the profile, or aimply find a stock photo image to represent someone of a similar age, gender, style etc.
Age:	
Income:	
Lives:	Add location and type of housing/accommodation - think about who they would live with - alone, with friends, with family?
Works:	What do they do for a fixing?
Education:	What level of education do they have?
Does:	What do they do in their spare time?
Wants:	Name top 5 things they would have on their wish list – make it specific
Is worried about:	Name 5 things they are worried about - make it specific
Big threat:	Name 3 threats to your ideal client's success that can be overcome by using your product or service
Big opportunity:	Name 3 opportunities that could open up for your ideal client when they use your product or service.
Interview	Think about 5 people who fit this profile you can interview to verify your assumptions






Creating Your Client Avatar

- If B2B you still do your Customer Avatar (people but from people) AND you also need to do a Company Avatar.
- · "Firmographics"
- Industry, location, customer size, turnover, status, structure, verticals







Where do you get the data?

- Existing sales records, database, previous surveys, customer service, tech support & key team (invaluable), "gut"
- Surveys existing database or find ways to survey prospects e.g. trade shows
- Interviews pick your top 5 ideal clients and take them to lunch or Skype record interview...





What's next?

 Aim to get a couple of Avatar Interviews done BEFORE the 3-Day Mastermind (will be hugely beneficial to bring that data with you)











Content Sells Part 1




Part 1

Matching Your Ideal Client with Your Ideal Offer Finding Your Mountain

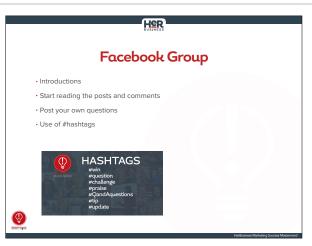
Her

















Logistics & What's Next?

- · Facebook Access: On Friday
- · Friday Checkin from 12 February
- Strategy Sessions Book in :-)
- · 2-Day Meeting: 4 5 February VIRTUAL
- · What to expect
- · How to apply for a Hot Seat
- · Planning (Remember Avatar & Your Project)





"What I feel like saying" • A great way to connect and be present • Here and now • "Thank you" • No conversation or interruption/feedback



